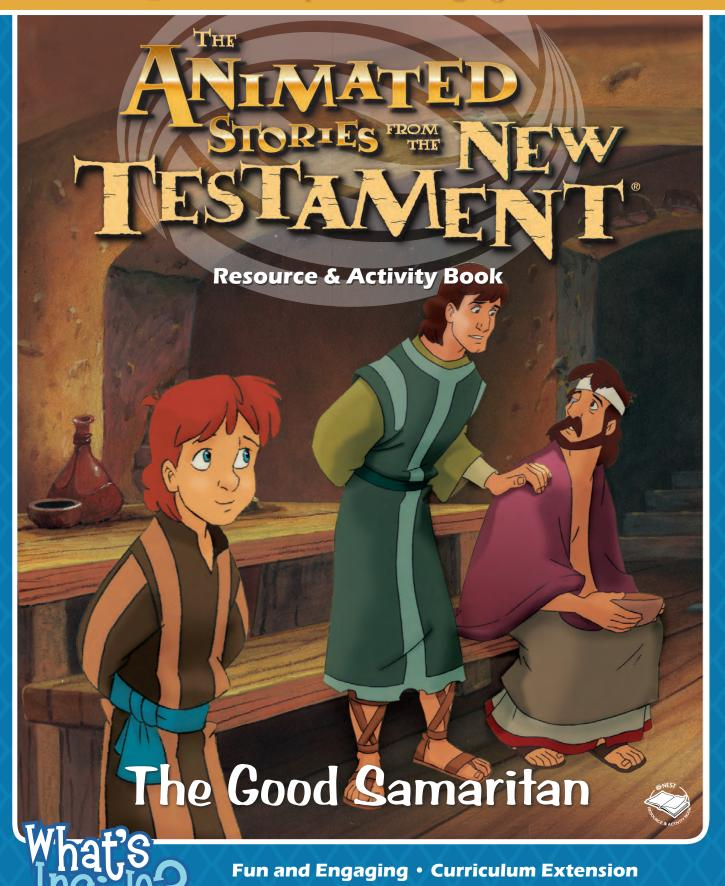
NEST Complete Learning System™



Reinforces Learning • Skill Level Activities

Level One



www.nestlearning.com www.nestentertainment.com

Parent and Teacher Guide

Studies have proven learning is enhanced through the use of several senses. A recent study shows that we retain 10 percent of what we see, 20 percent of what we hear, and 50 percent of what we see and hear. But when we see, hear and do, we retain 90 percent of the information.

(Lisa Marie Nelson, Ph.D., Author "The Healthy Family Handbook").

The purpose of this Resource & Activity Book is to help children learn and retain the story theme and principles in a fun and educational way. Your children will love coloring pages, solving puzzles, matching games, completing word searches, and much more! Each Resource & Activity Book also features challenging questions and activities for children from preschool through middle school. And in the rare case you don't know an answer, there's an answer key in the back.

LEVEL OF DIFFICULTY

The activities in this book are designed in three levels of difficulty and segregated into two challenging sections. The Level One section of the book contains activities geared towards younger children while the Level Two section contains activities that are more challenging. Each activity also includes a symbol designating the difficulty level of that activity. The activities with one symbol are easy for most children while the two and three symbol activities become increasingly challenging for older children.







PERMISSION TO REPRODUCE


This Resource & Activity Book contains proprietary information, which is protected by copyright. All rights are reserved. However, any part of this book may be reproduced for personal or classroom use as long as it is not sold. Such permission does not include the storage of any part of this publication in a retrieval system or the transmission of such, in any form, or by any means, electronic, mechanical, recording, etc., without prior written permission of the publisher. This permission applies only to the printed material in this Resource & Activity Book and does not extend to any audio or video production released or distributed by NEST Family EntertainmentTM. For additional certificates or Resource & Activity Books, contact: NEST Family EntertainmentTM, LLC. 1461 S. Beltline Rd., Suite 500, Coppell, TX 75019.


TABLE of CONTENTS

Parent and Teacher Guide	2
Activities & Color Pages:	
Word Puzzle	5
Color Page - The lawyer asks	6
Color the Letter	7
Color Page - A man goes	8
Color by Number	9
Color Page - A Samaritan leaves1	0
Draw a Face1	1
Color Page - A priest is sent	2
Picture Match1	3
Color Page - A Levite begins1	4
Be a Good Samaritan1	5
Color Page - The wicked robbers1	6
Shape Match-Up1	7
Color Page - The poor wounded man1	8
A Trip to the Inn1	9
Color Page - The good Samaritan cares2	0
Dot to Dot2	1
Color Page - The good Samaritan places2	2
Mystery Picture2	3
Color Page - The priest and the Levite2	4
Circle the Picture2	5
Level One Answer Key	2
Scriptural References	2
Level One Certificate of Achievement	1

More Puzzle

Find and circle all of the words in the puzzle below. The words are listed above the puzzle. The first one has been done for you.







Color 🛭 blue

Color © red

Color \mathbb{V} green

Color 🖁 brown


Color $\mathbb N$ orange

Color T pink


Color \mathbb{R} black

Color A yellow

Color 3 purple









DIGWE FOR

Draw a face on each person below to show what they are feeling.




"I am a robber. I will rob anyone who comes down this road!"




"I am a Levite. I was too afraid to stop and help the man who was hurt."



"I am the man who was robbed. I am hurt and I do not feel very well."



"I am the Good Samaritan. I will help this man."



pigfure Match

Circle the picture on the right that is the same as the picture on the left.








































3e d Good Samaritan


Circle and color the pictures that show how to be a Good Samaritan.

















www.nestlearning.com


shape Malahu;

Read the sentences below about the good Samaritan. Each sentence has a missing word inside a shape. Find the matching shape in the word box below and you will find the missing word. Write the word in the blanks to complete the sentence.





2. A man was



3. The good Samaritan helped the

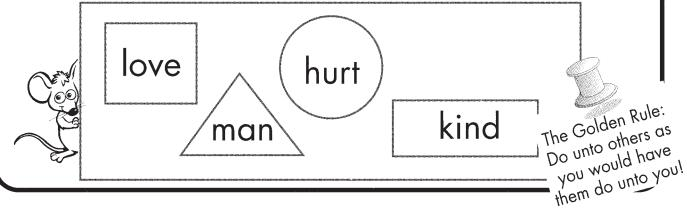



4. Jesus said to





your neighbor.











DOFOGO DON

Where did the good Samaritan take the man who was hurt? Follow the numbers in order and draw a line from dot to dot. Complete the picture and color it.

- 7
- 8 18

19

24 3

- 37

- 6. 5 10. 9
- 17

•16

• 20

• 22

- •30 •25
- 33
- •35 •38

- 4• •11
- 2 3 12 13
- 14 15

•21 • 26


27

• 44 • 29

45


- 34 • 42
- 42
 - .
- 41 40


• 39



Mysfery Picture


Color each space marked with a dot to see who helped take the man to the inn.





Girde the Picture

Circle the things that the good Samaritan used to help the man who was hurt. Color all of the pictures.




Level Two




TABLE of CONTENTS

Teacher or Parent Guide	2
Activities & Color Pages:	
Color Page - The lawyer asks	5
Letter Shuffle	6
Word Search	7
Word Wheel	8
Shape Match-Up	9
Color Page - Jesus begins the parable	10
The Greatest Commandment	11
Secret Letter Crossword	12
Color Page - The man is attacked	13
You Be The Artist	14
The Number Circle	15
Color Page - The Samaritan stops	16
Reversible Letters	17
Crossword	18
Sentence Shapes	19
Word Combos	20
What Happened First?	21
The Storyteller's Corner	22
Color Page - The Samaritan takes	23
Take an *S.A.T.	24
Points to Ponder	25
Level Two Answer Key	A3-A4
Scriptural References	B1-B2
Level Two Certificate of Achievement	







Many people looked down on Samaritans in Jesus' day. One day Jesus told a parable about a Samaritan that teaches us to love everyone.

How many words can you make using the letters in the phrase:

THE GOOD SAMARITAN?

Note: You cannot use any letter more times than it appears in the phrase. (For example: no more than one G, two T's, three A's etc.)

THREE-LETTER WORDS	FOUR-LETTER WORDS
(One point each: words x 1 = points)	(Two points each: words x 2 = points)
ERRE LEGGED MODDO	
FIVE-LETTER WORDS (Three points each: words v 3 = points)	SIX-LETTER WORDS (Four points each: Words v.4 - points)
FIVE-LETTER WORDS (Three points each: words x 3 = points)	SIX-LETTER WORDS (Four points each: words x 4 = points)

TOTAL POINTS = ____ 5-10 = Junior • 11-15 = Intermediate • 16-20 = Advanced • 21-30 = Ace

31-45 = Champ • 46-60 = Super Champ • Over 60 = Out of Sight

WORDJENKON



Find and circle all of the words that are hidden in the puzzle below. Words are down, across, diagonal, and backwards. You will find a list of these words in the Word Box at the bottom of the page.



²³LGRINVLDWQZNRWMKGH Q G A B L S U N N L D B V V O C B S F S O G M B E C I V R E S W N U D G TYUOETIVELEFEDESND FNRGDLKSJGYIUVYJED SDAMASCUSEWLIROVBN F J O P D Y A Q C R A L W U X L V C GAWCCCLMWELARRVYST KMUANREPACDNWEJCSH X B Z V M E E O U R E R K P E D E Z TMVNYMQMIYIEZERBNS SJERUSALEMDTXEIODR ECEZASQXMCNEAKCSNR I I HWRLPRHS I GMNHC I W RELEVARTGMOQINOJKH P C Z N S R E B B O R J S I W S D F

WORD BOX


- 1. CAPERNAUM
- 2. DAMASCUS
- 3. ETERNAL LIFE
- 4. GOOD SAMARITAN
- 5. INNKEEPER
- 6. JERICHO
- 7. JERUSALEM
- 8. JEW
- 9. JOURNEY
- 10. KINDNESS
- 11. LAWYER
- 12. LEVITE
- 13. LOVE
- 14. MERCY
- 15. MONEY
- 16. PRIEST
- 17. ROBBERS
- 17. NODDDIN
- 18. SERVICE
- 19. TRAVELER
- 20. WOUND





The parable of the good Samaritan has something very important to teach us. In this parable Jesus shows us who our neighbor is.

To discover who our neighbor is, move clockwise around the wheel and color in every other letter beginning with the "**X**" at the arrow. When you have finished, return to the arrow. Moving clockwise around the wheel, read the letters that were not colored. The letters will spell out nine words that will tell you who your neighbor is. Write the words, in order, in the blanks below the puzzle.

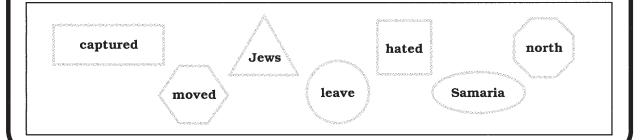





SHAPE MATCH-UP

Use the word in the matching shape at the bottom of the page to finish the sentence. Write the word in the shape.

- 1. The good Samaritan was from (
- 2. This city was 30 miles of Jerusalem.
- 3. It was built by about 881 B.C.
- 4. Israel's enemies, the Assyrians, the city.
- 5. All the Jews had to Samaria.
- 6. Assyrians into the city and were called Samaritans.
- 7. In Jesus' day, many Jews and Samaritans still each other.










THE GREATEST COMMANDMENT

A lawyer asked Jesus how he could inherit eternal life. The answer is found in the maze below.

Find your way through the maze, and you will be taking the first step toward finding the answer. There is only one correct path through the maze. START



When you have marked the path through the maze, follow along the path again, marking off every other letter. Start with the "X" at the arrow. The remaining letters will spell the answer. Write the words in order in the blanks below:

Luke 10:27	says:		

HERE



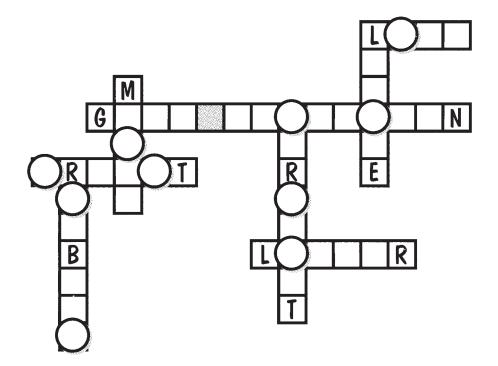
SEROSSWORD

The Samaritan cared about others and was willing to help them. There is a word hidden in the puzzle below that describes this. To find the word, follow the three steps below.

Step One: Write the words from the Word Box in their correct squares in the puzzle. A few letters have already been written in to help you get started.


Word Box

good Samaritan love merchant lawyer Levite priest robbers money



Step Two: Copy all of the circled letters on the blanks below.

Step Three: Unscramble the letters to form the word that describes what Jesus would like all of us to have. Write the word on the blanks below.

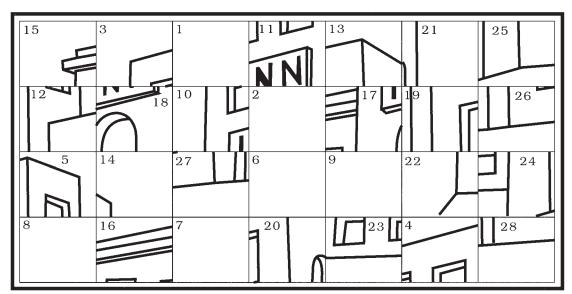




TOUBE THE ARREST

You be the artist! Copy the lines in each numbered square into the empty square with the same number. Squares 15 and 16 have been drawn for you. When you have finished, you may color your masterpiece.

Your completed picture will show where the good Samaritan took the hurt man.



1	2	3	4	5	6	7
8	9	10	11	12	13	14
15	16	17	18	19	20	21
22	23	24	25	26	27	28



THE NUMBER CURCLE


In the story of the good Samaritan, Jesus tells us that if we love our neighbors as ourselves, something wonderful will happen. To discover what it is, follow the two steps below.


Step One: Look at the number circle carefully. Each number in the circle stands for a letter in the alphabet. Use the Number Code Box to find the right letter for each number.

Step Two: Start at the number 23 at the arrow and move clockwise around the circle. Write the matching letter for each number in order in the blanks below the puzzle.

Number Code Box

1	2	3	4	5	6	7	8	9	10	11	12	13	14	15	16	17	18	19	20	21	22	23	24	25	26
A	В	C	D	E	F	G	H	Ι	J	K	L	M	N	0	P	9	R	S	T	U	V	W	X	Y	Z





REVERSIBLE LETTERS




Reversible letters look the same whether they are written forward or backward. One example is the capital letter A.

In each puzzle, cross off all the reversible letters in the box. Then fill in the blanks using the remaining letters in order. Each phrase tells one thing the good Samaritan did for the robbed and beaten man.

	_A	A		_ HI	. WOU	
granus E Turcos					от м н а г	
	UT	HIM O_	HI _	OW _	НО _	
	white the state of					
Т	AV			WITH H	IIM IT	O TOW_
nessessa 1	donasiazien oon omatiisiin austrissia eelemperis			turnen serrirariak terikatura keterlatuk serrirak	oosiintoismintoismintoismintoismintoismintoismintoismintoismintoismintoismintoismintoismintoismintoismintoismi	



CROSS WORD



ACROSS

- **1.** The Samaritan felt this for the wounded man.
- **3.** Another word for story.
- **6.** He did not help the wounded man.
- 7. Told the story of the good Samaritan.
- 8. The injured man was taken here.
- **9.** The innkeeper's pay for caring for the wounded man. (two words)
- **12.** Helped the traveler who fell among thieves. (two words)
- 14. Another name for the Holy Scriptures.
- 15. Another name for Jesus.
- 16. They attacked the traveler.
- **18.** The travelers came from here.

DOWN

- 2. Shown to those in need.
- 3. He did not help the wounded man.
- **4.** The book in the Bible where the story of the good Samaritan is found.
- **5.** The traveler was headed for this city.
- **10.** He asked Jesus how he could inherit eternal life.
- 11. The lawyer called Jesus this.
- 13. A follower of Jesus.
- 17. What to do to inherit eternal life.

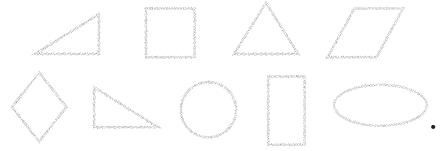




SENTENCE SHAPES

The parable about the good Samaritan teaches us why it is important to have mercy on others. To discover one reason why, first match each shape in the coded message with a shape and word in the Code Box. Then write the words in their correct order on the blanks below the message.

Janaanian Janaanian	1 Commen	and the second s		
when	ot]	hers	honors	have
ellen announnement de		J. J		
It	mercy	God	on	we



What is one reason why we should be merciful?





There is a word missing in each sentence below. Follow these three steps to help you find the missing words.

Step One: Combine words from LIST ONE with words from LIST TWO to form new words.

LIST ONE	<u>LIST TWO</u>
inn	keeper
some	her
tea	one
beg	ring
for	an
rat	tune

Step Two: Write these new words in	the blanks below:
Step Three: Complete each sentence in the blank. You may use each word	below by writing the correct new word only once.
A. Thieves attacked the traveler,	his clothes and
stealing his	
B. The priest and the Levite pas	sed by the injured traveler
than helpi	ng him.
C. When the Samaritan found the	he injured man, he
to bind up	his wounds.
D. The Samaritan paid the	to help care for the
wounded man.	
E. A neighbor is	who has compassion for others.






Number each picture below in the order of the story of the good Samaritan.



The Samaritan takes the man to an inn.




The Samaritan cares for the hurt man.




A priest passes by the hurt man.



A Levite refuses to help the hurt man.



Robbers beat up a man and steal his money.



The Samaritan pays the innkeeper.






A parable is a story that has a special meaning. Jesus told the parable of the good Samaritan to teach us how to love our neighbor.

Here is your chance to be the storyteller! Write your own parable in the Story Box below about how you can be loving and helpful. Use the words from the Word Box if you need a little extra help with your story. Be creative and have fun!

Word Box

kind thoughtful helpful love neighbor friend family hurt school sad teacher home

Story Box





Take an *S.A.T. *Scripture Awareness Test



1)	Who asked Jesus how to inherit eternal life?
2)	According to the law that the lawyer quoted, whom must we love?
3)	What was the lawyer's second question?
4)	How did Jesus answer him?
5)	What happened to the first man traveling the road to Jericho?
6)	Who was the next traveler on the road?
7)	What did he do when he saw the wounded man?
8)	Who was the third traveler?
9)	What did he do when he saw the wounded man?
10)	Who was the fourth traveler?
11)	What did he do for the wounded man?
12)	Who was the true neighbor in the parable?

GOOD SAMARITAN





 ${f A}_{
m ccording}$ to Jesus' parable of the good Samaritan, who are our neighbors?

It was hard for the Jews to love the Samaritans. Is there someone that is hard for you to love? Why must we try to love everyone?



Are you always willing to help others, even when you are busy or in a hurry?

In what ways would the world be different if everyone were like the good Samaritan?











 \mathbf{N} ame three ways you can be a good neighbor.

LEVEL ONE


WORD PUZZLE — PAGE 5



PICTURE MATCH - PAGE 13



BE A GOOD SAMARITAN — PAGE 15




SHAPE MATCH-UP — PAGE 17

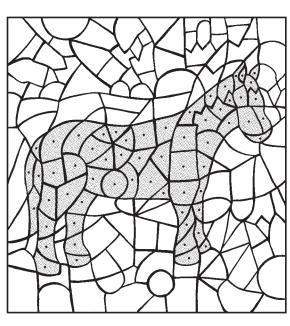
- 1. The good Samaritan was kind.
- 2. A man was $\begin{pmatrix} h & U & I & I \end{pmatrix}$.
- 3. The good Samaritan helped the man
- 4. Jesus said to Love your neighbor.

LEVEL ONE

A TRIP TO THE INN — PAGE 19

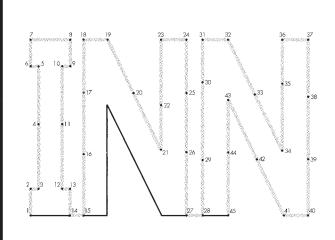






DOT TO DOT — PAGE 21


CIRCLE THE PICTURE — PAGE 25





ILEVIEL TWO

WORD SEARCH — PAGE 7



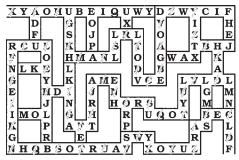
WORD WHEEL — PAGE 8

Our neighbor is any person who is in need.

SHAPE MATCH-UP — PAGE 9

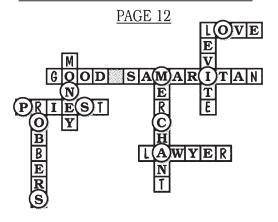
Samaria; 2. north; 3. Jews;
 captured; 5. leave;
 moved; 7. hated

THE GREATEST COMMANDMENT — PAGE 11



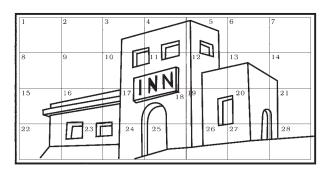
You shall love God with all your heart and your neighbor as yourself.

SECRET LETTER CROSSWORD —



POSNSMCAIO Answer: compassion

YOU BE THE ARTIST — PAGE 14



THE NUMBER CIRCLE — PAGE 15


We will inherit eternal life.

REVERSIBLE LETTERS — PAGE 17

- 1. **<u>b</u>a<u>nd</u>aged** hi<u>s</u> wou<u>nds</u>
- 2. **p**ut him o**n** hi**s** ow**n** ho**rse**
- 3. $t_{\mathbf{r}}$ aveled with him $t_{\mathbf{n}}$ to $t_{\mathbf{n}}$
- 4. **p**ai**d f**o**r** hi**s s**tay at a**n** i**nn**

LEVEL TWO

CROSSWORD — PAGE 18



SENTENCE SHAPES — PAGE 19

It honors God when we have mercy on others.

WORD COMBOS—PAGE 20

- A. Thieves attacked the traveler, tearing his clothes and stealing his <u>fortune</u>.
- B. The priest and the Levite passed by the injured traveler <u>rather</u> than helping him.
- C. When the Samaritan found the injured man, he **began** to bind up his wounds.
- D. The Samaritan paid the **innkeeper** to help care for the wounded man.
- E. A neighbor is **someone** who has compassion for others.

WHAT HAPPENED FIRST? — PAGE 21

- 1. Robbers beat up a man and steal his money.
- 2. A priest passes by the hurt man.
- 3. A Levite refuses to help the hurt man.
- 4. The Samaritan cares for the hurt man.
- 5. The Samaritan takes the man to an inn.
- 6. The Samaritan pays the innkeeper.

TAKE AN *S.A.T. — PAGE 24

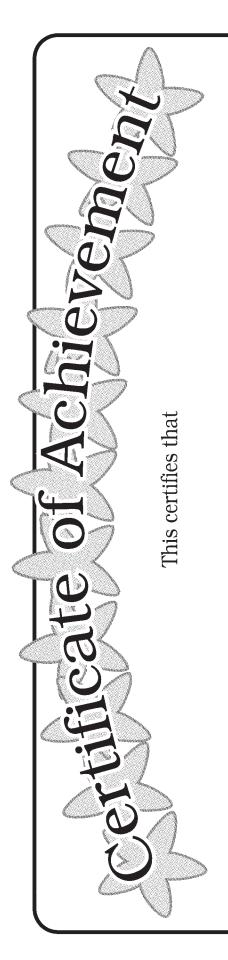
- 1. A lawyer asked Jesus how to inherit eternal life.
- 2. We must love God and our neighbor.
- 3. The lawyer's second question was, "Who is my neighbor?"
- 4. Jesus told him a parable.
- 5. The first man traveling the road to Jericho was robbed and beaten.
- 6. A priest was the next traveler on the road.
- 7. When he saw the wounded man, he passed by on the other side.
- 8. A Levite was the third traveler.
- 9. When he saw the wounded man, he passed by on the other side.
- 10. A Samaritan was the fourth traveler.
- 11. He bandaged the man's wounds and took him into town to an inn.
- 12. The Samaritan was the true neighbor in the parable.

SCRIPTURE REFERENCES

Attack Of Man On Road To Jericho	Luke 10:30
Beast, Samaritan Places Wounded Man On Own	Luke 10:34
Care Of Wounded Man By Good Samaritan	Luke 10:33-35
Compassion Of Samaritan For Wounded Man	Luke 10:33
Disciples, Jesus Teaches	Luke 10:23-37
Eternal Life Gained By Loving God And Neighbor	Luke 10:27
Eternal Life, Lawyer Asks Jesus How To Inherit	Luke 10:25
Failure Of Priest And Levite To Help Wounded Man	Luke 10:31-32
Go And Do Likewise, Jesus Tells The Lawyer	Luke 10:37
Good Samaritan Offers To Pay The Innkeeper More Later	Luke 10:35
Good Samaritan (see Samaritan, Good)	
Help Of Good Samaritan To Wounded Man	Luke 10:33-35
Horse, Samaritan Places Wounded Man On Own	Luke 10:34
Inherit Eternal Life, Lawyer Asks Jesus How To	Luke 10:25
Inn, Wounded Man Taken To	Luke 10:34
Innkeeper, Good Samaritan Offers To Pay More Later To	Luke 10:35
Innkeeper, Samaritan Pays, For Care Of Man	Luke 10:35
Jericho, Man Robbed On Road To	Luke 10:30
Jerusalem, Man Traveling From, Is Attacked	Luke 10:30
Jesus Asks The Lawyer What The Law Says	Luke 10:26
Jesus Asks The Lawyer Who Was The Man's Neighbor	Luke 10:36
Jesus Begins The Parable Of The Good Samaritan	Luke 10:30
Jesus Teaches His Disciples	Luke 10:23-37
Jesus Teaches Parable Of Good Samaritan	Luke 10:30-37
Jesus Tells The Lawyer To Go And Do Likewise	Luke 10:37
Jesus, Testing Of, By Lawyer	Luke 10:25
Law, The Lawyer Quotes The	Luke 10:27
Lawyer Asks Jesus How To Inherit Eternal Life	Luke 10:25
Lawyer Asks Jesus Who Is My Neighbor	Luke 10:29
Lawyer Is Told By Jesus To Go And Do Likewise	Luke 10:37
Lawyer, Jesus Asks, What The Law Says	Luke 10:26
Lawyer, Jesus Asks, Who Was The Man's Neighbor	Luke 10:36

SCRIPTURE REFERENCES

Lawyer Quotes The Law	Luke 10:27
Lawyer Says The Samaritan Was The Man's Neighbor	Luke 10:37
Lawyer, Testing Of Jesus By	Luke 10:25
Levite Fails To Help Wounded Man	Luke 10:32
Life, Eternal, Gained By Loving God And Neighbor	Luke 10:27
Life, Lawyer Asks Jesus How To Inherit Eternal	Luke 10:25
Likewise, Lawyer Is Told By Jesus To Go And Do	Luke 10:37
Loving God And Neighbor To Gain Eternal Life	Luke 10:27-28
Man, Attack Of, On Road To Jericho	Luke 10:30
Man Was Traveling From Jerusalem, A	Luke 10:30
Mercy, Samaritan Shows, For Wounded Man	Luke 10:33-35
Money, Samaritan Pays, For Care Of Wounded Man	Luke 10:35
Neighbor, Good Samaritan Is	Luke 10:36-37
Neighbor, Jesus Asks The Lawyer Who Was The Man's	Luke 10:36
Neighbor, Lawyer Says The Samaritan Was The Man's	Luke 10:37
Parable Of The Good Samaritan, Jesus Begins	Luke 10:30
Pay Innkeeper More Later, Good Samaritan Offers To	Luke 10:35
Payment Of Wounded Man's Care By Samaritan	Luke 10:35
Priest Fails To Help Wounded Man	Luke 10:31
Road To, Man Robbed On, Jericho	Luke 10:30
Robbing Of Man On Road To Jericho	Luke 10:30
Samaritan, Good, As Neighbor	Luke 10:36-37
Samaritan, Good, Helps Wounded Man	Luke 10:33-35
Samaritan, Parable Of Good	Luke 10:30-37
Samaritan Pays For Care Of Wounded Man	Luke 10:35
Samaritan Was The Man's Neighbor, Lawyer Says	Luke 10:37
Teaching Of Disciples By Jesus	Luke 10:23-37
Testing Of Jesus By Lawyer	Luke 10:25
Thieves, Man Attacked By	Luke 10:30
Traveling From Jerusalem, A Man Was	Luke 10:30
Wounded Man, Good Samaritan Helps	Luke 10:33-35
Wounded Man, Priest And Levite Fail To Help	Luke 10:31-32



has mastered the

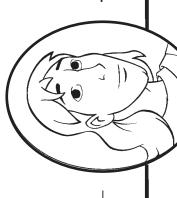
The Good Samaritan

RESOURCE & ACTIVITY

LEVEL ONE


from NEST Family Entertainment

by successfully completing all of the puzzles, games, and activities found herein.



NEST Family Entertainment

As of this date



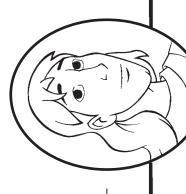
has mastered the

The Good Samaritan

RESOURCE & ACTIVITY LEVEL TWO

from NEST Family Entertainment

by successfully completing all of the puzzles, games, and activities found herein.



NEST Family Entertainment

As of this date

Enjoy the Lessons of the New Testament...



Watch as children are drawn into the Animated Bible series! Then, the fun continues as they build on their knowledge by exploring the stories further with this series of Resource & Activity Books – full of Scripture references, word games, puzzles, questions and coloring pages. Each book in The Animated Stories from the New Testament® series is an adventure for children of all ages, and guaranteed to be a source of enlightenment in your home.

The Good Samaritan is perhaps the most touching parable that Jesus ever taught. The story begins with the lawyer's trick question, "What is the greatest commandment?" As Jesus answers with the story of the robbers, the Rabbi, the Levite and the wounded traveler become real. Imagine the traveler's emotion as his own countrymen pass by while his enemy, a Samaritan, stops to help him. Jesus teaches us to love and serve one another no matter how we differ in appearance or beliefs.

NEST Family Entertainment Products are Recognized for Excellence in Family and Children's Entertainment.













Collect the other titles in NEST's animated Bible collection

The King is Born
He is Risen
The Miracles of Jesus
John the Baptist
Saul of Tarsus
The Ministry of Paul
The Prodigal Son
The Kingdom of Heaven
Forgive Us Our Debts
The Good Samaritan
Treasures in Heaven
The Righteous Judge

Jesus, The Son of God Bread from Heaven The Greatest is the Least The Lost is Found Lazarus Lives Lord, I Believe The Lord's Prayer Worthy is the Lamb Built Upon the Rock Signs of the Times The Messiah Comes! The Parables of Jesus

Daniel
Esther
David and Goliath
Elijah
Elisha
Samuel
Ruth
Joseph in Egypt
Abraham and Isaac
Solomon
Joseph's Reunion
Moses



TM, ® & © 2005 NEST. All rights reserved. r 2.0 Printed in the USA



ISBN 1-56489-738-9